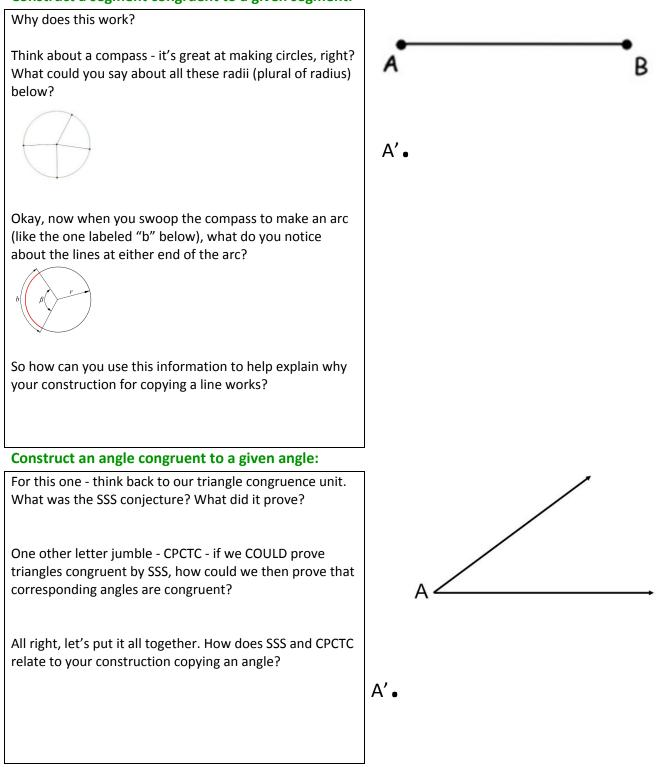
#### Unit 1: Constructions Day 1

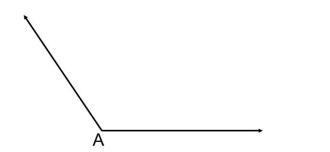
You may <u>only</u> use a <u>straight edge</u> and <u>compass</u> to do these constructions. Clearly show your construction markings so that your method is clear. Write short clarifying instructions so that you remember your method if needed.

<u>Technical Tips:</u> Use a sharp pencil. Make sure the paper is not on or in a binder and that you have a flat surface to work on. Larger constructions usually prove to be easier and more accurate.

#### Construct a segment congruent to a given segment:



## Try with an obtuse angle:



### Equidistant

Construct the line segment from D to E. Find 8 points equidistant from point D and point E. Use your compass to do this. REMEMBER, a compass is an "EQUI-(equal)-DISTANCE" MAKER. Once you have 8 points connect them with your straightedge. If all the points are the same distance from the two endpoints, that means the place where your new line crosses DE is exactly \_\_\_\_\_\_ between D & E. **Measure the angle with a protractor.** 

D. E.

#### **Construct a perpendicular bisector:**

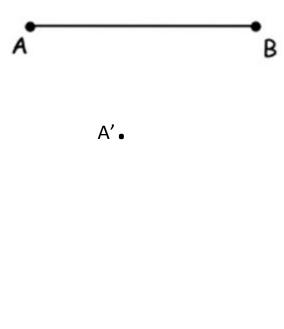
Here's another way to think about this. What do we know about the sides of an equilateral triangle?	Draw a line segment with endpoints A and B. Then construct the perpendicular bisector to this segment.
Make your line segment the base of your equilateral triangle. How could you figure out where the other two sides OF THE SAME LENGTH as your line segment will meet ABOVE your line segment?	
Now repeat the same process to make another equilateral triangle BELOW your line segment.	
What shape have you made (HINT - think about what you know about the length of all 4 sides?)	
What do you know about the diagonals of this shape?	

Α'•

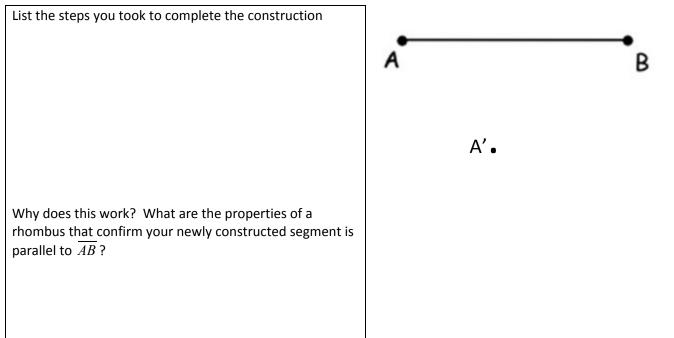
### **Construct an angle bisector:**

Here's another way to think about this. What do you know about the segment lengths you create with your first two arc marks on the lines that create the original angle?	Draw an angle and label it A. Then construct a ray that bisects this angle. What must be true about this ray?	
When you move your compass to the endpoints of each segment and make two more arc marcs that intersect inside of the angle, what do you know about the distance from the endpoints to the point of intersection?		
What 4-sided shape have you created? (There could be two possibilities)		
What do you know about the diagonals of these shape as it relates to the opposite angles? (Use your quadrilateral properties notes to help)		
Construct a parallel line through the given point A' (Angle Copy Method)		
List the steps you took to complete the construction		

Why does this work? Which angle properties about parallel lines have you used to confirm your new constructed segment is parallel to  $\overline{AB}$ ?



# Construct a parallel line through the given point A' (Rhombus Method)



Questions I have	Notes from my work
Summary of what I've learned in this packet	